# CENTERLINE>

#### **National Survey**

- N = 800 Registered Voters
- Conducted via Mixed Mode
- Sept 16-20, 2024
- moe = +/- 3%

#### CLOSER LOOK AT PRIMARY REFORM

Prepared by Alex Lundry, Redbud Consulting, Sept 2024 alex@redbud.consulting

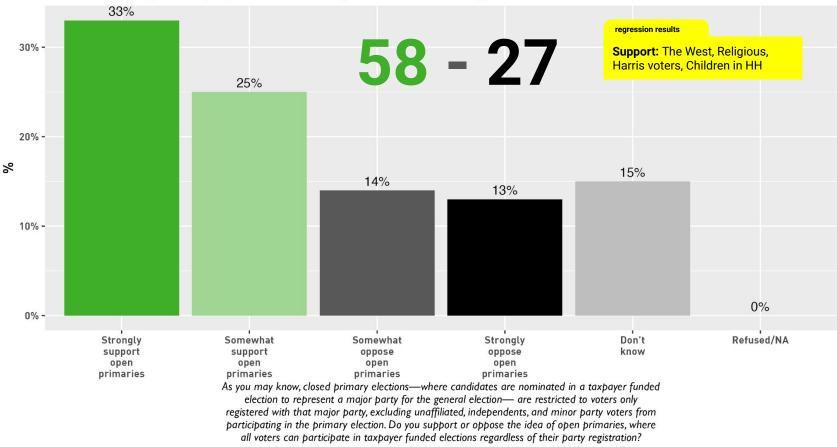


- The American Public is Ready for Reform
- Voters Worry About Primaries Producing Extreme Candidates
- Top-2 and Open Primaries are Extremely Popular
- Ranked Choice has Plurality Support
- Most Reforms Enjoy Cross Party Support, Even Among Strong Partisans
  - All States Estimated to be At or Near Majority Support

## Headlines

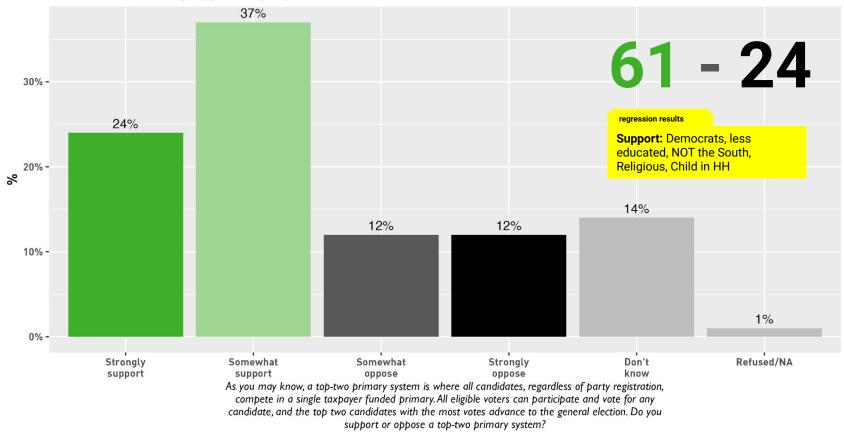
#### **OPEN PRIMARIES**

There is strong support for open primaries, with nearly 6 out 10 voters favoring it and fewer than a third opposed.



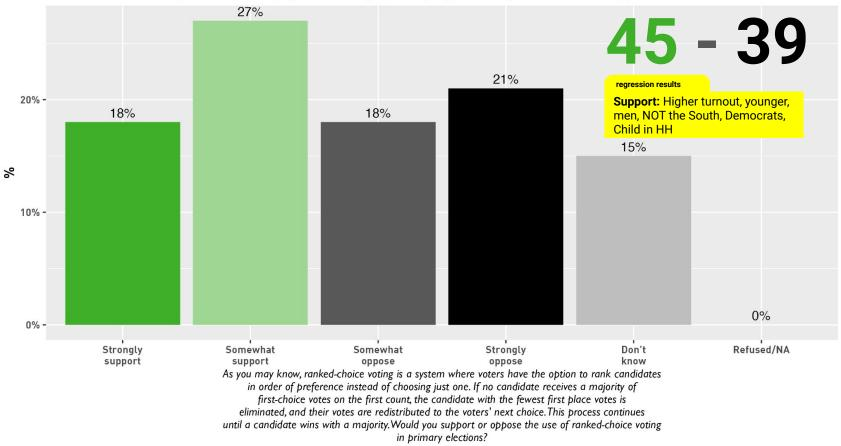
### **TOP TWO PRIMARIES**

The most popular alternative primary system we tested at 61% support, though interestingly it does not have as much strong support as open primaries do.



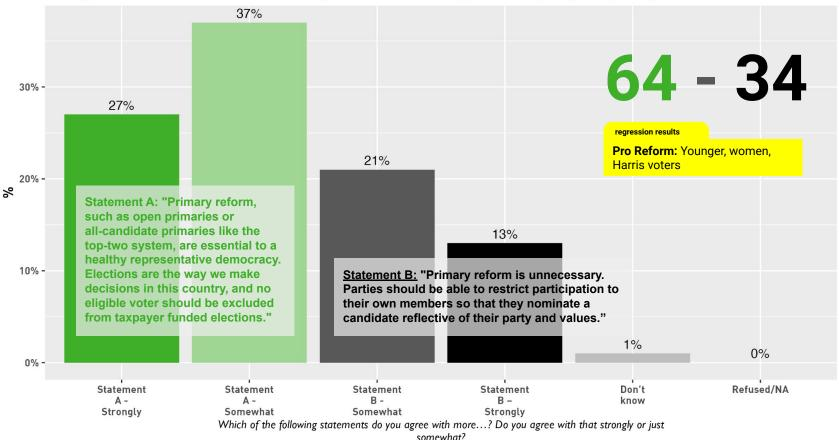
#### **RANKED CHOICE**

Of all the reforms tested, this is the least popular with only a plurality support, though it is still at net support.



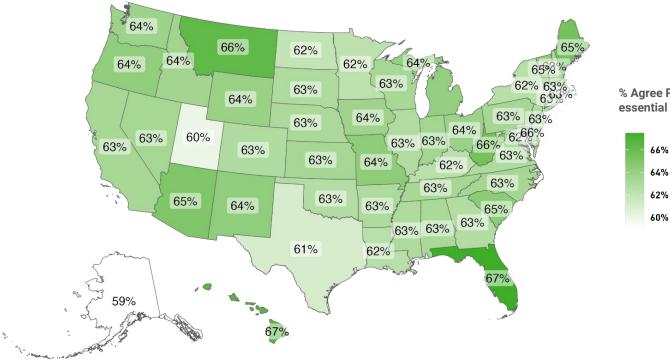
#### **GENERAL PRIMARY REFORM SUPPORT**

Testing pro and con statements reveals that nearly two-thirds of voters support the core principles of primary reform.



### **PRIMARY REFORM ESSENTIAL**

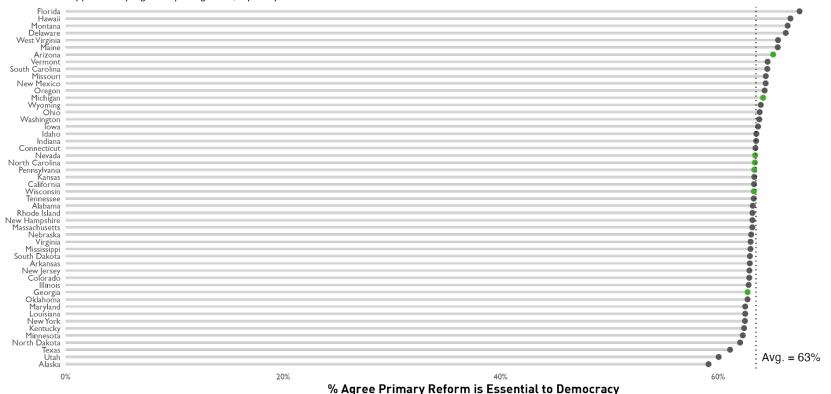
Support for primary reform is strong across the country, with the Northwest seeing especially strong support.



% Agree Primary Reform is essential to Democracy

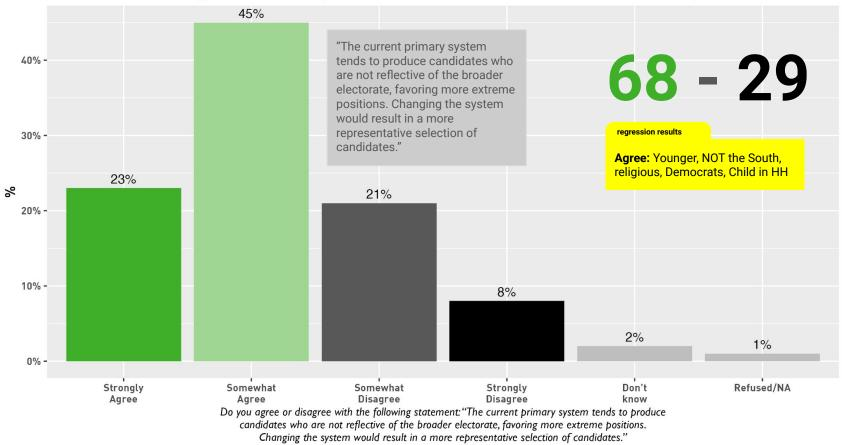
#### **PRIMARY REFORM ESSENTIAL**

Support is very high in key swing states, especially Arizona.



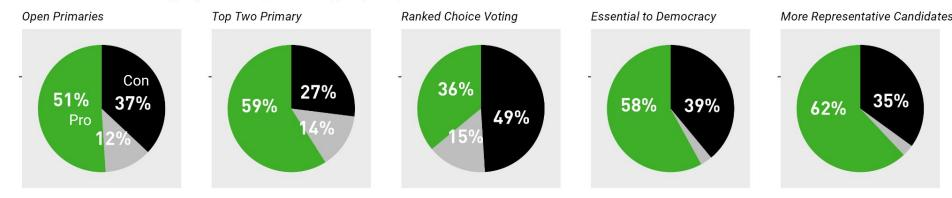
### **PRIMARY REFORM AGAINST EXTREMISM**

Almost 7 out of 10 voters agree that the current system promotes extremism and that reform could lead to better representation.



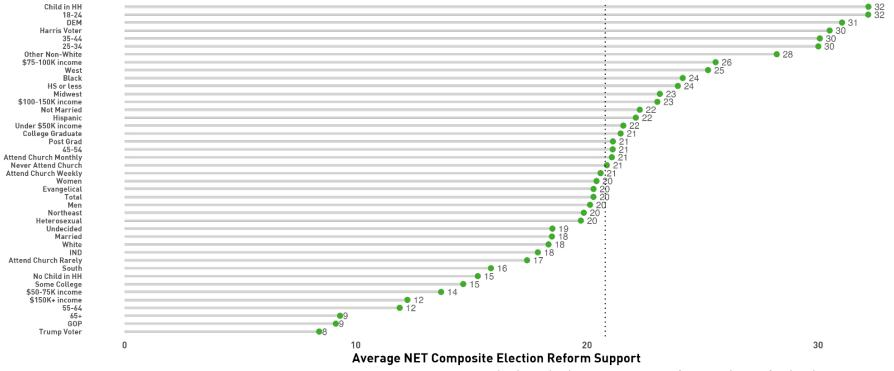
#### **REPUBLICAN SUPPORT FOR PRIMARY REFORM**

Aside from ranked-choice voting, majorities of Republicans support primary election reform.



#### **ELECTION REFORM: COMPOSITE SUPPORT BY DEMOS**

Interestingly younger voters are the most interested in primary election reform, though notably even 55+ is still a net positive.



For key demos, this shows average net support for primary election reform based on a composite score made up of all relevant survey questions.



Prepared by Alex Lundry, Sept 2024 alex@redbud.consulting